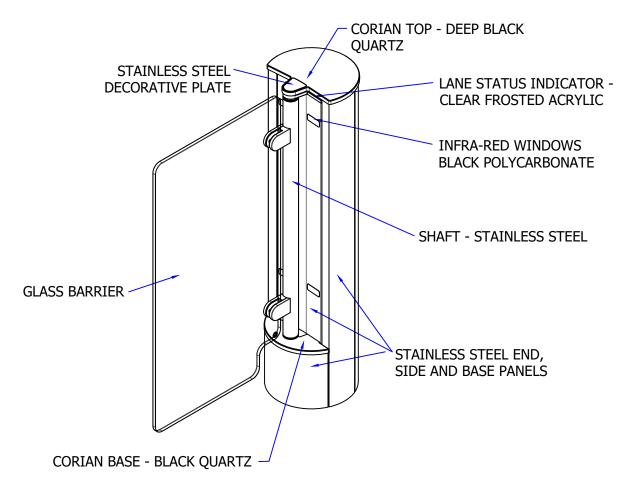
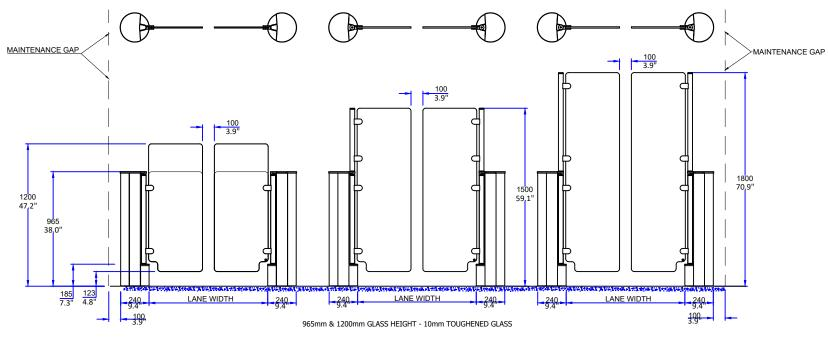
MATERIAL SPECIFICATIONS



ALL STAINLESS STEEL IS 304, 240 GRIT (SATIN No. 4), HORIZONTAL GRAIN ALL GLASS IS TOUGHENED- EN 12150

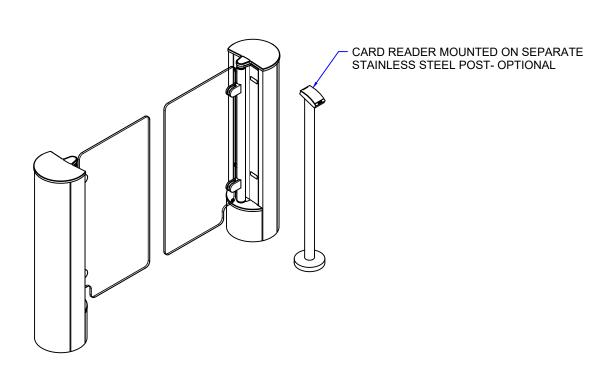
LANE LAYOUT & GENERAL DIMENSIONS



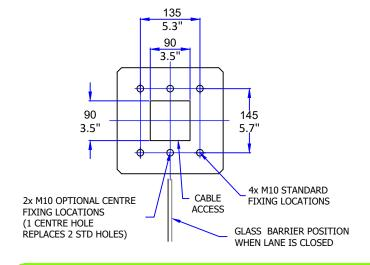
1500mm & 1800mm GLASS HEIGHT - TWO PIECES OF 5mm TOUGHENED GLASS WITH 1.5mm LAMINATE FILM IN BETWEEN

LANE WIDTH	HEIGHT OPTIONS			
1000mm	965mm	1200mm	1500mm	1800mm
1200mm	965mm	1200mm	1500mm	1800mm
1400mm	965mm	1200mm		

READER DETAILS



PEDESTAL FOOTPRINT



PRODUCT: INTELLIGATE 300

TITLE: GENERAL INFORMATION

DRAWING No: INTELLIG300 V2_A6

FOR SALES INFORMATION ONLY-SUBJECT TO CHANGE

ALL DIMENSIONS +/- 2MM

This document is the copyright of Integrated Design Ltd



fastlane