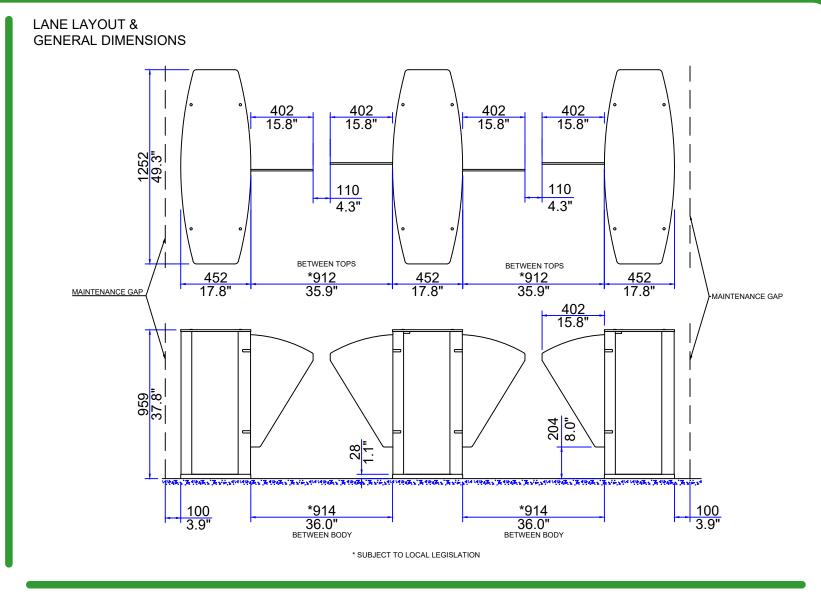
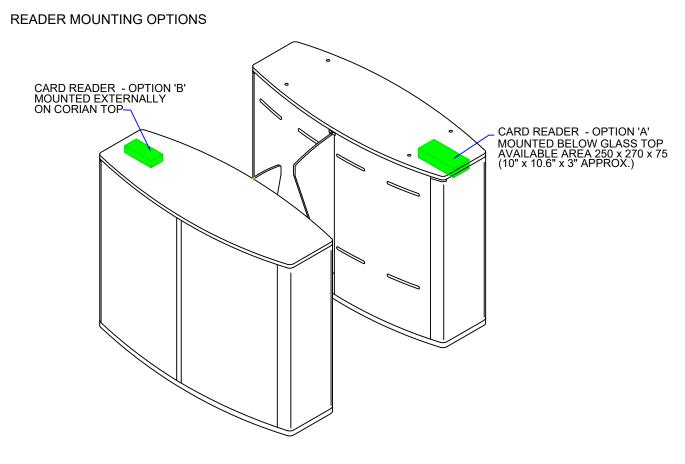
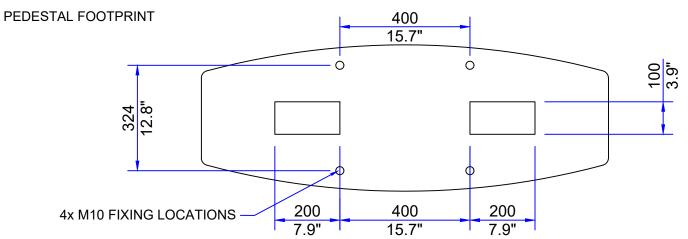
MATERIAL SPECIFICATIONS DECORATIVE TOP - LOW IRON TOUGHENED GLASS. WHITE CERAMIC PAINTED UNDERSIDE UL OPTIONS: CORIAN, STONE, STAINLESS STEEL GLOSS BLACK ACRYLIC BASEPLATE STATUS INDICATOR-CLEAR FROSTED ACRYLIC OLANE STATUS INDICATOR-CLEAR FROSTED ACRYLIC STAINLESS STEEL END INFRA-RED WINDOW-BLACK POLYCARBONATE ALL GLASS IS TOUGHENED - EN12150 / ANSI 297.1 ALL STAINLESS STEEL IS 304, 240 GRIT (SATIN No. 4), HORIZONTAL GRAIN







PRODUCT: GLASSWING DDA
TITLE: GENERAL INFORMATION

DRAWING No: GWDDAS_A5

FOR SALES INFORMATION ONLY-SUBJECT TO CHANGE ALL DIMENSIONS +/-2mm

This document is the copyright of Integrated Design LTD

fastlane